

# Cleaner much faster.

Steam cleaning and vacuuming in one step.



# Easy, convenient and time-saving. Steam cleaning without chemicals.

1 14

1 30

Kärcher steam vacuum cleaners combine the advantages of steam cleaners and the power of dry vacuum cleaners. These machines vacuum, e.g. crumbs from floors, damp wipe and dry floors. And they can do it all in one simple process. This impressive all-rounder with matching accessories takes care of all your cleaning quickly, easily and conveniently – without chemicals.



### 1 Twice as effective

Steam dispensing and vacuuming in a single step: the Kärcher steam cleaner makes it possible. Vacuumed liquid and dirt particles are retained in a water filter and can subsequently be emptied. 2 Great news for allergy sufferers Vacuuming with a multi-stage filtration system but without the need for a bag. Dust is retained in the water filter. Even microscopic particles are removed. The exhaust air is cleaner than the room air.

### 3 Hygienically clean

It's not enough for bathrooms and toilets just to look clean. The SV 7 steam vacuum cleaner uses hot steam for sparkling cleanliness and hygiene.

# Constant steam: the SV 7 with 2-tank system.

Cleaning with steam has never been so easy – the SV 7 does not need to cool down to refill the tank. When the water level in the tank is low, it is automatically refilled from the water reservoir in the boiler.




### 1 Full steam ahead

Hot steam dislodges dirt and neutralises unpleasant odours. Dissolved dirt and steam are immediately vacuumed away after cleaning.

### 2 Convenient operation

All cleaning functions are easy to control with the gun. 4 suction power settings can be selected at the push of a button. Child lock for steam function. 5 steam volume settings on the machine.



**3 Easy to remove filter** The water filter has a handle for easy removal for filling and cleaning.

Multi-stage filter system
 Water filter
 Coarse dirt filter
 Foam filter
 HEPA filter\*

**5 Dosing bottle** Funnel-shaped opening and practical dosing bottle for easy and precise filling.

# Standard accessories. Extremely versatile – the SV 7.

## 1 Floor nozzle

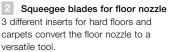
Vacuuming, steam cleaning and drying – all with one nozzle. The wide floor nozzle is ideal for quickly cleaning large areas such as tiled, natural stone or PVC floors – for sparkling clean results.



1 Extension tubes

Two extension tubes make handling all types of cleaning as easy as possible, e.g. when using the floor nozzle or for windows that are difficult to reach.







**3** Steam vacuum hand nozzle In combination with one accessory, e.g. squeegee blade or brush crown attachment and terry cloth, the hand nozzle can be used for different areas of application.





In two different widths, the squeegee is perfect for streak-free cleanliness on, e.g. glass, mirrors and all tiled surfaces in bathrooms and kitchens.









**Brush crown attachment** In combination with the brush crown attachment and a terry cloth, the hand nozzle removes even the most stubborn dirt hygienically.






**Bound brush/extension piece** For thorough cleaning, e.g. joints in kitchens and bathrooms, the round brush can be attached to the detail nozzle with or without extension piece. The brush set in four colours helps to maintain hygiene when completing different kinds of cleaning tasks.

7

# Standard accessories.

Steam vacuum detail nozzle 1 The detail nozzle effortlessly removes stains or can be used with various attachments as a versatile tool.





This hand nozzle is ideal for upholstery, mattresses, etc.







2 Crevice nozzle Crevice nozzle for cleaning in difficult to reach areas.







**Cleaning brush** For cleaning nozzles, extension tubes and water filter.

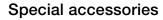
FoamStop

water filter.

Furniture brush Ideal for cleaning furniture without scratches or residue.

Dosing bottle For easy and precise tank filling.

Accessory bag For practical accessory storage.



#### 4 Round brush set


Thanks to the four-coloured brush set you can maintain hygiene when completing different kinds of cleaning tasks around the home. Order No. 2.860-231.0



5 Terry cloth covers

5 high-quality cotton covers. Lint-free, absorbent and hard-wearing. Order No. 6.370-990.0





**HEPA** filter\* Retains pollen, spores, bacteria and mite faeces.

Order No. 2.860-229.0



# Instructions

	What do I want to clean?	With what?	Remarks	
в	Blinds	Steam vacuum detail nozzle with round brush attachment as required	Check temperature resistance of material, wipe with a cloth.	
	Carpets	Floor nozzle with steam vacuum function and hard rubber inserts	To refreshen.	
С	Chrome	Steam vacuum detail nozzle with round brush attachment	Polish with a cloth.	
	Curtains	Steam vacuum detail nozzle without attachment	Apply steam from top to bottom.	
D	Doors	Steam vacuum hand nozzle with brush crown attachment and terry cloth	Wipe with a damp cloth.	
	Drain	Steam vacuum detail nozzle without attachment	With cloth to protect against splashing.	
	Fittings	Steam vacuum detail nozzle with round brush attachment	Treat limescale with vinegar and allow to work for 5 minutes.	
F	Floor tiles	Floor nozzle with steam vacuum function and squeegees	Remove detergent residue first. Work from back to front.	
	Furniture	Furniture brush	To clean furniture without scratches or residues.	
G	Glass, mirrors	Steam vacuum hand nozzle with large or small squeegee	Remove detergent residue first.	
н	Hard floors	Floor nozzle with steam vacuum function and squeegees	Clean to remove all detergent residue. Work from back to front.	
Т	Imitation leather	Steam vacuum hand nozzle with brush crown attachment and terry cloth	Allow to dry before second clean.	
J	Joints	Steam vacuum detail nozzle with round brush attachment	Work slowly.	
L	Linoleum	Floor nozzle with steam vacuum function and squeegees	Work from back to front. Apply care agent regularly.	
Ρ	Painted surfaces	Steam vacuum hand nozzle with large and small squeegee	Only treat surfaces briefly.	
	Plants	Steam vacuum detail nozzle without attachment	Treat with steam from a distance of about 20-30 cm.	
	Plastic	Can be cleaned using all accessories	Adjust steam volume depending on contamination.	
R	Radiators	Extend steam vacuum detail nozzle with round brush as required	Wipe with a cloth.	
6	Shoes	Steam vacuum detail nozzle without attachment	Treat with steam from a distance of about 10 cm, wipe with a cloth.	
S	Shower cubicle	Steam vacuum hand nozzle with large or small squeegee	Check material for temperature resistance.	
	Wall tiles	Steam vacuum hand nozzle with large squeegee	Remove detergent residue first. Work slowly.	
w	Windows	Steam vacuum hand nozzle with large or small squeegee	Treat first with steam to avoid temperature stress.	
	Work top, plastic	Steam vacuum hand nozzle with large or small squeegee	Do not direct steam at glued edges.	
	Work top, wood	Cloth	Wet cloth and wipe.	



# makes a difference

Technical data      Max. motor rating    W    2200      Tank capacity    I    0.45      Refilable tank    I    0.5      Water filter    I    1.2+0.6      Max. pressure    bar    4.0      Max. steam flow rate    g/min    65      Weight excluding accessories    kg    9.1      Dimensions (L×W×H)    mm    515×336×340      Equipment			SV 7
Tank capacity      I      0.45        Refillable tank      I      0.5        Water filter      I      1.2+0.6        Max. pressure      bar      4.0        Max. steam flow rate      g/min      65        Weight excluding accessories      kg      9.1        Dimensions (L×W×H)      mm      515×336×340        Equipment      2-tank system	Technical data		
Refillable tank  I  0.5    Water filter  I  1.2+0.6    Max. pressure  bar  4.0    Max. steam flow rate  g/min  65    Weight excluding accessories  kg  9.1    Dimensions (L×W×H)  mm  515×336×340    Equipment  2-tank system	Max. motor rating	W	2200
Water filter  I  1.2+0.6    Max. pressure  bar  4.0    Max. steam flow rate  g/min  65    Weight excluding accessories  kg  9.1    Dimensions (L×W×H)  mm  515×336×340    Equipment    2-tank system	Tank capacity	I.	0.45
Max. pressure  bar  4.0    Max. steam flow rate  g/min  65    Weight excluding accessories  kg  9.1    Dimensions (L×W×H)  mm  515×336×340    Equipment  2-tank system	Refillable tank	1	0.5
Max. steam flow rate  g/min  65    Weight excluding accessories  kg  9.1    Dimensions (L×W×H)  mm  515×336×340    Equipment  2-tank system  ■	Water filter	I.	1.2+0.6
Weight excluding accessories  kg  9.1    Dimensions (L×W×H)  mm  515×336×340    Equipment 2-tank system	Max. pressure	bar	4.0
accessories  kg  9.1    Dimensions (L×W×H)  mm  515×336×340    Equipment  2-tank system  •	Max. steam flow rate	g/min	65
Equipment 2-tank system		kg	9.1
2-tank system	Dimensions (L $\times$ W $\times$ H)	mm	515×336×340
Suction have with suction	Equipment		
Suction hose with suction	2-tank system		•
power control on handle 2 m			2 m
Steam volume control 5-stage	Steam volume control		5-stage
Order number 1.439-410.0	Order number	1.439-410.0	

#### Please contact us for more information:

#### Head Office Germany

Alfred Kärcher GmbH & Co. KG Kärcher (UK) Ltd. Alfred-Kärcher-Straße 28-40 71364 Winnenden

Phone +49 7195-14-0 +49 7195-14-2212 Fax www.kaercher.com

#### Ireland

Karcher I td. Unit 4 E.P. Mooney Business Park Walkinstown Avenue D.12

Phone +353 1-409-7777 Fax +353 1-409-7775 www.karcher.ie

#### **Regional Head Office**

Southeast Asia Karcher South East Asia Pte. Ltd. 5 Toh Guan Road East, #01-00 Freight Links Express Distripark, Singapore 608831

Phone +65 68971811 Fax +65 68971611 www.karcher.com.sg

## United Kingdom

Kärcher House Beaumont Road Banbury Oxon OX16 1TB

Phone+44 1295-752-100 Fax +44 1295-752-103 www.karcher.co.uk

### Hong Kong

Kärcher I td. Unit 05, 13/F, Nanyang Plaza 57 Hung To Road Kwun Tong, Kowloon

Phone +852 2-357-5863 Fax +852 2-357-5632 www.karcher.com.hk

#### South Africa

Kärcher (Pty) Ltd. Cnr. Mount Joy & George Allen Rd. Wilbart Ext.2 P.O. Box 11818, Vorna Valley, 1686 South Africa

Phone+27 11 657 7300 Fax +27 11 657 7440 www.karcher.co.za

#### Dubai

Karcher FZE Quality Cleaning Systems Jebel Ali Free Zone Plot No. S-10104 South Zone RA 08, XB 1, Jebel Ali

Phone+971 (0)4-886-1177 +971 (0)4-886-1575 Fax www.kaercher.com

#### Australia

Karcher Pty. Ltd. 40 Koornang Road Scoresby VIC 3179 Melbourne, Victoria

Phone +61 3-9765-2300 Fax +61 3-9765-2398 www.karcher.com.au

#### North America

Kärcher North America 750 W. Hampden Avenue Suite 400 Englewood, CO 80110 U.S.A.

Phone+001 303-738-5805 Fax +001 303-738-2758 www.karcherna.com

#### New Zealand

Karcher I td. 66 Allens Road East Tamaki Auckland 2013

Phone +64 9-274-4603 Fax +64 9-274-6932 www.karcher.co.nz